# Dixon County, NE

Stronger Economies Together Phase IV

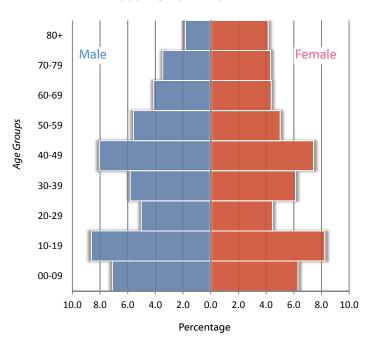


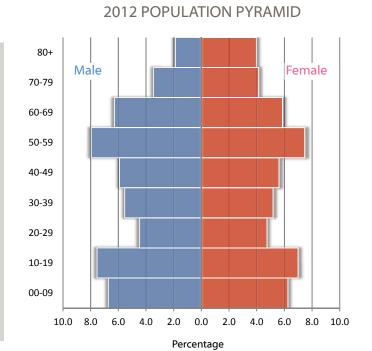
# **PROFILE**

**Total Population** *Source:* U.S. Census Bureau

**2000 2010 2020** 6,339 6,000 6,268

#### 2000 POPULATION PYRAMID





Source: U.S. Census Bureau

### Components of Population Change 2000-2012

TOTAL Change	-93
Natural Increase	128
International	108
Domestic	-322

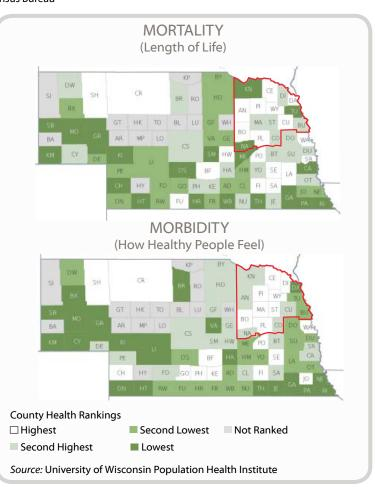
Source: U.S. Census Bureau, Population Estimates; Pop. Change includes residual

Income & Poverty	2000	2011
Median Household Income	\$35,406	\$46,524
Poverty Rate (Individuals)	9.1	9.8

Source: Small Area Income and Poverty Estimates

Race/Ethnicity	2000	2012
White, Non-Hispanic	93.9	87.5
Black, Non-Hispanic	0.1	0.6
Other	0.5	0.3
Hispanic	5.5	11.6

Source: U.S. Census Bureau



# **Dixon County, NE**Stronger Economies Together Phase IV

Source: EMSI 2012.4



#### **EDUCATIONAL ATTAINMENT**

Educational Attainment	2000	2011
Less than High School	17.9	14.3
High School	39.5	37.2
Some College	28.5	33.5
Bachelor's or More	14.1	15.1

#### **PUBLIC HEALTH**

# Life Expectancy, 2010

Gender	County	Region average
Male, years	75.1	76.5
Female, years	79.9	81.7

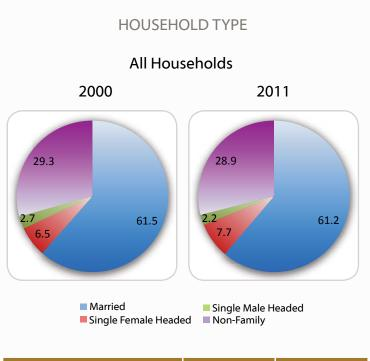
## Sufficient Physical Activity, 2011

Gender	County	Region average
Male, %	53.0	54.5
Female, %	52.3	53.8

## Obesity prevalence, 2011

Gender	County	Region average
Male, %	38.0	36.5
Female, %	36.6	37.0

Source: Institute for Health Metrics and Evaluation, University of Washington



Occupied Housing Units	2000	2011
Owner-Occupied	76.3	77.7
Renter-Occupied	23.7	22.3

Households	2000	2011
TOTAL Number	2,413	2,378
Avg. Persons	2.58	2.48

Source: U.S. Census Bureau